## THE CROATIAN EXPERIENCE

4th International Congress of Breast Disease Centers
PARIS, FEBRUARY 5-7, 2014



#### HRVATSKI LIJEČNIČKI ZBOR HRVATSKO SENOLOŠKO DRUŠTVO

CROATIAN MEDICAL ASSOCIATION CROATIAN SENOLOGIC SOCIETY

















### CROATIA

- 56,594 square kilometers
- Climate continental and Mediterranean (21 counties)
- 128 square kilometers of water
- 1000 islands
- Population: 4,290,087; 90.4% Croat, 4.4 Serb, 6% other
- Women 2,292,847
- GDP €13,654

### CROATIA- HEALTHCARE IN CROATIA

- 79 hospitals 23,967 beds
- 700,000 patients
- 6,379 private practices
- 41,271 healthcare workers
- 10,000 medical doctors

### HEALTHCARE IN CROATIA

- Universal healthcare system
- Population is covered by basic health insurance
- € 2.75 billion
- Croatia spends 6.9% of its GDP on healthcare
- Healthcare expenditures comprise only 0.6% of private practices
- Due to the recession HCS is in a crisis and under reorganization



- ESTABLISHED 1998
- MEMBER OF SIS 1998
- Mobile mammography 2 units began in 2000 screening pilot project
- EDUCATION
- every year 3-4 courses in breast US, 1 MMG
- 2013 Breast MR course
- Patronage SIS International School
- Every year 1 target symposia
- Every 3 year National Congress
- 14 th SIS World Congress Zagreb 2006

### NON-GOVERNMENTAL INSTITUTIONS

Croatian Association of women suffering from Breast Cancer

Eropa Donna Croatia - European Breast Cancer Coalition

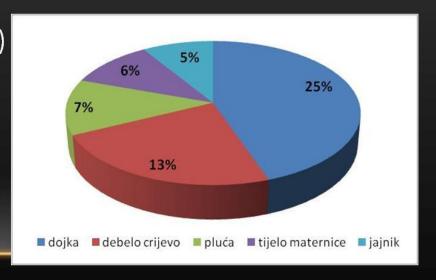
/37 clubs/

Everything for her - psychosocial assistance



### THE FIVE MOST COMMON CANCERS IN CROATIA

- Breast (25%)
- Trachea, bronchus and lungs (7%)
- Colon (13%),
- Uterine body (7%)
- Ovary, fallopian tube and adnexa (11%)



# THE MOST COMMON CANCER SITES FOR FEMALES BY AGE

- 0-9 years brain, kidnay, lymphatic leukaemia
- 10-19 years thyroid,brain,M. Hodkin
- 20- 29 years thyroid, brest, M hodkin
- 30-39 years breast ,thyroid,uterinw cervix
- 39-40 years breast,ut.cervix,thyroid
- 40-49 years breast, thyroid, ut cervix
- 50-59 years breast ,trachea,broncus-lungs,corp uteri
- 60-69 years breast ,trachea,broncus-lungs,corp uteri
- 70-79 years breast ,trachea,broncus-lungs,colon
- 80 and above breast ,colon ,trachea,broncus-lungs

CROATIAN NATIONAL INSTITUTE OF PUBLIC HEALTH

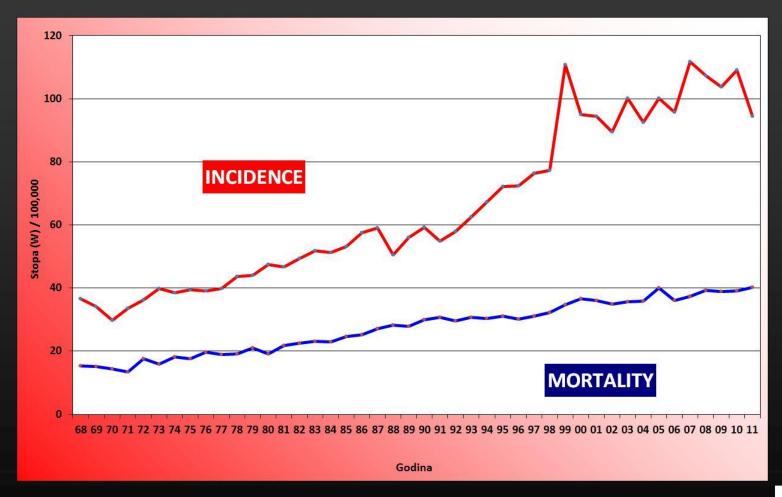
### BREAST CANCER IN CROATIA

- Incidence 2011.
  - 2094 (94.4/100,000) new cases
  - Mortality 2011.
  - 894 (40.3/100,000) deaths
    - The most common cause of cancer related death

- Increase in morbidity and mortality over 45
- CROATIAN NATIONAL INSTITUTE OF PUBLIC HEALTH



### **BREAST CANCER IN CROATIA**





## CSS, COS, MINISTRY OF HEALTH - 1999

 Clinical guidelines in the diagnosis, treatment and monitoring of patients with invasive breast cancer

# CROATIAN NATIONAL BREAST SCREENING PROGRAM - MAMMA

- Start 2006
- Female population 50-69 years
- 2 year screening interval

 Goal - reduction of mortality rate in 5 years 20-25%



Dr.sc.Tamara Poljicanin Hrvatski zavod za javno zdravstvo CROATIAN NATIONAL INSTITUTE OF PUBLIC HEALTH

### SCREENING PROGRAM – FLOW

#### 1. CYCLE

- DURATION OF CYCLE: 2006-2009
- INVITED WOMEN 721,000
- Turnout 63%, in 6 counties > 70%

(Bjelovarsko-bilogorska, Istarska, Krapinsko-zagorska, Međimurska, Požeško-slavonska, Zadarska)

- 331,609 mammographies
- Discovered: 1633 IC, 54 (3.51%) DCIS



### SCREENING PROGRAM - FLOW

П

#### 2. CYCLE

- DURATION OF CYCLE: 2010-2011
- INVITED WOMEN 680,642
- Turnout 57%, in 3 counties > 70%
   (Bjelovarsko-bilogorska, Međimurska, Požeško-slavonska)
- 295,605 mammographies
- Discovered 928 IC



### SCREENING PROGRAM-FLOW

Ш

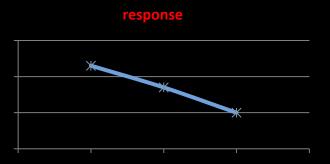
#### 3. CYCLE

- DURATION OF CYCLE: 2011
- INVITED WOMEN 418,513 (64%)
- Turnout 50%, in 3 counties > 70%
   (Bjelovarsko-bilogorska, Međimurska, Požeško-slavonska)
- 173,953 mammographies
- Discovered 259 IC



## CYCLE COMPARISON

	1.ciklus	2.ciklus	3.ciklus
pozvano	721000	680642	418513
odaziv	63%	57%	50%
mamografija	331609	295605	173953
ca	1633	928	259



#### CA ,mammography





### SCREENING MAMMOGRAPHY

- Price 23 E
- Double reading
- Invitation for screening-letter sent by post
- Questionnaire with personal information and patient history
- Written report BIRADS-letter sent by post
- Recommendations for further procedures

### MAMMOGRAPHY UNITS

- 130
- Film mammography 107
- Digital mammography 22
- 15 stereotactic
- Hospitals 50
- Praxis 80

## MR 1.5 UNITS

- Hospital 20 units
- Praxis 15 units
- Breast MR 20 units
- Biopsy 1 unit

## **ULTRASOUND**

- 825 units
- 700 breast educated doctors
- Citology 70%
- Core Biopsy 30%
- Large core biopsy 5 units

# LINEAR ACCELERATORS

• 14

Brachitherapy 0

waiting time up to 3 months

### SURGERY 2011

- Partial mastectomies 2578
- Uni or bilateral mastectomies 1540
- 17 hospitals
- Subcutaneous mastectomy
- Reconstructuve mastectomies 30%
- 6 hospitals

CROATIAN NATIONAL INSTITUTE OF PUBLIC HEALTH

### "BREAST CENTERS" IN CROATIA

- 7 fully equipped breast centers from diagnosis to irradiation – provide complete quality management of breast cancer patient care
- 17 hospitals cannot provide irradiation or provide partial breast cancer patient care.

Over 40 diagnostic breast assessment units

### SURPRISE IN 2012

- Diagnosed with breast cancer 2200
- Died of breast cancer 1033
- 15 men

Over 1000 deaths since the beginning of breast cancer monitoring

### HOW TO SOLVE THE PROBLEM

- Redefinition of the national screening program
- Strictly respect the recommendations of the European screening programs
- Iplementation of breast centers





# SISEUROPEAN CONGRESS ON BREAST DISEASES

OPATIJA 22-25.10.2015. CROATIA



#### UNDER THE AUSPICES OF

#### SENOLOGIC INTERNATIONAL SOCIETY - S.I.S.

INTERNATIONAL SCHOOL OF SENOLOGY - I.S.S.

CROATIAN SENOLOGIC SOCIETY
CROATIAN SOCIETY OF RADIOLOGY
CROATIAN SOCIETY FOR RADIOTHERAPY AND ONCOLOGY
CROATIAN SOCIETY OF ULTRASOUND IN MEDICINE AND BIOLOGY
CROATIAN SOCIETY OF PATHOLOGY
EUROPA DONNA CROATIA



#### S.I.S. EUROPEAN CONGRESS ON BREAST DISEASES

AND 6TH CONGRESS OF CROATIAN SENOLOGIC SOCIETY

22 - 25 October 2015 - Opatija - Croatia







Topics: Epidemiology

Basic research Genetics

Pathology

Prevention
Screening programmes

Imaging

Surgery / Plastic Surgery

Radiotherapy Hormone and Antiblastic therapy Womens anti – cancer meetings

Breast diseases centers

www.novacon.hr/senology2015

# Thank you for your attention